

Spirits in Lithuania

Euromonitor International August 2022

> This sample report is for illustration purposes only. Some content and data have been changed.

To purchase a full version, please visit www.euromonitor.com

LIST OF CONTENTS AND TABLES

-	- Category Analysis	
	GS	
	NTS	
	e on-trade benefits spirits sales	
	in curious about spirits	
	ed drinks benefits bitters	
	OPPORTUNITIES	
	s on sales to fade by 2023	
	ease overall, but some categories will make gains	
-	de platform for whiskies to develop further	
Table 1	Sales of Spirits by Category: Total Volume 2016-2021	
Table 2	Sales of Spirits by Category: Total Value 2016-2021	
Table 3	Sales of Spirits by Category: % Total Volume Growth 2016-2021	
Table 4	Sales of Spirits by Category: % Total Value Growth 2016-2021	
Table 5	Sales of Spirits by Off-trade vs On-trade: Volume 2016-2021	
Table 6 Table 7	Sales of Spirits by Off-trade vs On-trade: Value 2016-2021 Sales of Spirits by Off-trade vs On-trade: % Volume Growth 2016-	Э
Table /	2021	6
Table 8	Sales of Spirits by Off-trade vs On-trade: % Value Growth 2016-2021	
Table 9	GBO Company Shares of Spirits: % Total Volume 2017-2021	
Table 10	NBO Company Shares of Spirits: % Total Volume 2017-2021	
Table 11	LBN Brand Shares of Spirits: % Total Volume 2018-2021	
Table 12	Forecast Sales of Spirits by Category: Total Volume 2021-2026	
Table 13	Forecast Sales of Spirits by Category: Total Value 2021-2026	
Table 14	Forecast Sales of Spirits by Category: % Total Volume Growth 2021-	
	2026	9
Table 15	Forecast Sales of Spirits by Category: % Total Value Growth 2021-	
	2026	0
Alcoholic Drinks in	Lithuania - Industry Overview	2
	/ARY	
Alcoholic drinks i	n 2021: The big picture	2
2021 key trends.		2
Competitive land	scape	2
	oments	
On-trade vs off-tr	ade split	3
	oholic drinks?	
MARKET BACKGR	OUND	3
TAXATION AND D	UTY LEVIES	4
Summary 1	Taxation and Duty Levies on Alcoholic Drinks 2021	4
OPERATING ENVI	RONMENT	5
	llel trade	
	/ate imports	
KEY NEW PRODU	CT LAUNCHES	5

	ORS	
Table 16	Retail Consumer Expenditure on Alcoholic Drinks 2016-2021	
MARKET DATA		16
Table 17	Sales of Alcoholic Drinks by Category: Total Volume 2016-2021	
Table 18	Sales of Alcoholic Drinks by Category: Total Value 2016-2021	16
Table 19	Sales of Alcoholic Drinks by Category: % Total Volume Growth 2016-	
	2021	16
Table 20	Sales of Alcoholic Drinks by Category: % Total Value Growth 2016-	
	2021	17
Table 21	Sales of Alcoholic Drinks by Category by Off-trade vs On-trade:	
	Volume 2021	17
Table 22	Sales of Alcoholic Drinks by Category by Off-trade vs On-trade: Value	
	2021	17
Table 23	Sales of Alcoholic Drinks by Category by Off-trade vs On-trade: %	
T 11 04	Volume 2021	17
Table 24	Sales of Alcoholic Drinks by Category by Off-trade vs On-trade: %	4.0
Table OF	Value 2021	18
Table 25	GBO Company Shares of Alcoholic Drinks: % Total Volume 2017-	4.0
Table 00	2021	18
Table 26	Distribution of Alcoholic Drinks by Format: % Off-trade Value 2016- 2021	10
Table 27	Distribution of Alcoholic Drinks by Format and by Category: % Off-	10
TADIE 27	trade Volume 2020	10
Table 28	Forecast Sales of Alcoholic Drinks by Category: Total Volume 2021-	19
	2026	20
Table 29	Forecast Sales of Alcoholic Drinks by Category: Total Value 2021-	20
14510 25	2026	20
Table 30	Forecast Sales of Alcoholic Drinks by Category: % Total Volume	20
	Growth 2021-2026	20
Table 31	Forecast Sales of Alcoholic Drinks by Category: % Total Value	
	Growth 2021-2026	21
Summarv 2	Research Sources	
Summary 2	Nescalen Sources	∠ I

SPIRITS IN LITHUANIA - CATEGORY ANALYSIS

KEY DATA FINDINGS

Content removed from sample

2021 DEVELOPMENTS

Re-opening of the on-trade benefits spirits sales

Content removed from sample

Consumers remain curious about spirits

Content removed from sample

Popularity of mixed drinks benefits bitters

PROSPECTS AND OPPORTUNITIES

Pandemic effects on sales to fade by 2023

Content removed from sample

Off-trade to decrease overall, but some categories will make gains

Content removed from sample

On-trade to provide platform for whiskies to develop further

Content removed from sample

CATEGORY DATA

Table 1	Sales of Spirits by Category: Total Volume 2016-2021						
'000 litres		2016	2017	2018	2019	2020	2021

Brandy and Cognac	
- Brandy	
- Cognac	
Liqueurs	
- Bitters	
- Cream-based Liqueurs	
- Other Liqueurs	
Non Alcoholic Spirits	
Rum	
- Dark Rum	Defense in Lfarmer and
- White Rum	Data removed from sample
Tequila (and Mezcal) Whiskies	
- Bourbon/Other US	
Whiskey	
- Canadian Whisky	
- Irish Whiskey	
- Japanese Whisky	
- Blended Scotch Whisky	
- Single Grain Scotch	
Whisky	
- Single Malt Scotch	
Whisky	
- Other Whiskies	
White Spirits	
- Gin	
- Vodka	
Other Spirits	
- Mead	
- Samane	
- Other Distilled	
Beverages	
Spirits	

Table 2 Sales of Spirits by Category: Total Value 2016-2021

EUR million	2016	2017	2018	2019	2020	2021
Brandy and Cognac - Brandy - Cognac Liqueurs - Bitters - Cream-based Liqueurs - Other Liqueurs Non Alcoholic Spirits Rum - Dark Rum - Dark Rum - Dark Rum Tequila (and Mezcal) Whiskies - Bourbon/Other US Whiskey - Canadian Whisky - Irish Whiskey - Japanese Whisky		Data	a removed	d from sa	mple	



Table 3 Sales of Spirits by Category: % Total Volume Growth 2016-2021

% total volume growth	2	020/21	2016-21 CAGR	2016/21 Total
Brandy and Cognac - Brandy - Cognac Liqueurs - Bitters - Cream-based Liqueurs - Other Liqueurs Non Alcoholic Spirits Rum - Dark Rum - Dark Rum - Dark Rum - White Rum Tequila (and Mezcal) Whiskies - Bourbon/Other US Whiskey - Canadian Whisky - Irish Whiskey - Japanese Whisky - Japanese Whisky - Single Grain Scotch Whisky - Single Grain Scotch Whisky - Single Malt Scotch Whisky - Other Whiskies White Spirits - Gin - Vodka Other Spirits - Mead - Samane - Other Distilled Beverages Spirits			removed from	sample
Source: Euromonitor International from official statist	ics, trade association	ns, trade press	s, company research,	

store checks, trade interviews, trade sources

Table 4 Sales of Spirits by Category: % Total Value Growth 2016-2021

% local currency, current value growth

	2020/21	2016-21 CAGR	2016/21 Total
Brandy and Cognac - Brandy - Cognac Liqueurs - Bitters - Cream-based Liqueurs - Other Liqueurs Non Alcoholic Spirits Rum - Dark Rum - Dark Rum - White Rum Tequila (and Mezcal) Whiskies - Bourbon/Other US Whiskey - Canadian Whisky - Irish Whiskey - Japanese Whisky - Japanese Whisky - Single Grain Scotch Whisky - Single Grain Scotch Whisky - Single Malt Scotch Whisky - Other Whiskies White Spirits - Gin - Vodka Other Spirits - Mead - Samane - Other Distilled Beverages Spirits	C	oata removed fro	m sample

Source: Euromonitor International from official statistics, trade associations, trade press, company research, store checks, trade interviews, trade sources

Table 5 Sales of Spirits by Off-trade vs On-trade: Volume 2016-2021

'000 litres		2016	2017	2018	2019	2020	2021
Off-trade On-trade Total			Data	removed	from sam	ple	
	Source: Euromonitor International from official statistics, trade associations, trade press, company research, store checks, trade interviews, trade sources						
Table 6	Sales of Spirits by Off-	trade vs On-tra	ade: Value 20	16-2021			
EUR milli	on	2016	2017	2018	2019	2020	2021
Off-trade On-trade Total		Data removed from sample					

Source: Euromonitor International from official statistics, trade associations, trade press, company research, store checks, trade interviews, trade sources

Table 7 Sales of Spirits by Off-trade vs On-trade: % Volume Growth 2016-2021 % volume growth 2020/21 2016-21 CAGR 2016/21 Total Off-trade On-trade Data removed from sample Total Source: Euromonitor International from official statistics, trade associations, trade press, company research, store checks, trade interviews, trade sources Table 8 Sales of Spirits by Off-trade vs On-trade: % Value Growth 2016-2021 % current value growth 2020/21 2016-21 CAGR 2016/21 Total Off-trade On-trade Data removed from sample Total Euromonitor International from official statistics, trade associations, trade press, company research, Source: store checks, trade interviews, trade sources GBO Company Shares of Spirits: % Total Volume 2017-2021 Table 9 % total volume Company 2017 2018 2019 2020 2021

Data removed from sample

Data removed from sample Secret Euromonitor International from official statistics, trade associations, trade press, company research, Brecks, trade interviews, trade sources Table 10 NBO Company Shares of Spirits: % Total Volume 2017-2021 % total volume 2017 2018 2019 2020 2021

Source: Euromonitor International from official statistics, trade associations, trade press, company research, store checks, trade interviews, trade sources

Table 11 LBN Brand Shares of Spirits: % Total Volume 2018-2021

% total volume Brand (Global Brand Owner)	Company	2018	2019	2020	2021
	Data remo	oved from sample	;		

Data removed from sample

Source: Euromonitor International from official statistics, trade associations, trade press, company research, store checks, trade interviews, trade sources

Table 12 Forecast Sales of Spirits by Category: Total Volume 2021-2026

'000 litres	2021	2022	2023	2024	2025	2026
Brandy and Cognac - Brandy - Cognac Liqueurs - Bitters - Cream-based Liqueurs - Other Liqueurs Non Alcoholic Spirits Rum - Dark Rum - Dark Rum - Dark Rum - White Rum Tequila (and Mezcal) Whiskies - Bourbon/Other US Whiskey - Canadian Whisky - Irish Whiskey - Japanese Whisky - Japanese Whisky - Single Grain Scotch Whisky - Single Malt Scotch Whisky - Other Whiskies White Spirits - Gin - Vodka Other Spirits - Mead - Samane - Other Distilled Beverages Spirits		Data	a removed	d from sa	mple	

Source: Euromonitor International from trade associations, trade press, company research, trade interviews, trade sources

Table 13	Forecast Sales of Spirits by Category: Total Value 2021-2026
----------	--

EUR million	2021	2022	2023	2024	2025	2026
Brandy and Cognac - Brandy - Cognac Liqueurs - Bitters - Cream-based Liqueurs - Other Liqueurs Non Alcoholic Spirits Rum - Dark Rum - Dark Rum - White Rum Tequila (and Mezcal) Whiskies - Bourbon/Other US Whiskey - Canadian Whisky - Irish Whiskey - Japanese Whisky - Japanese Whisky - Blended Scotch Whisky - Single Grain Scotch Whisky - Single Malt Scotch Whisky - Other Whiskies White Spirits - Gin - Vodka Other Spirits - Mead - Samane - Other Distilled	2021		aremoved			2026
Beverages Spirits						

Source: Euromonitor International from trade associations, trade press, company research, trade interviews, trade sources

Table 14Forecast Sales of Spirits by Category: % Total Volume Growth 2021-2026

% total volume growth	2021/22	2021-26 CAGR	2021/26 Total
Brandy and Cognac - Brandy - Cognac Liqueurs - Bitters - Cream-based Liqueurs - Other Liqueurs Non Alcoholic Spirits	Data	a removed from	sample

Rum - Dark Rum - White Rum Tequila (and Mezcal) Whiskies - Bourbon/Other US Whiskey - Canadian Whisky - Canadian Whisky - Canadian Whisky - Canadian Whisky - Canadian Whisky - Japanese Whisky - Single Grain Scotch Whisky - Single Malt Scotch Whisky - Single Malt Scotch Whisky - Other Whiskies White Spirits - Gin - Vodka Other Spirits - Mead - Samane - Other Distilled Beverages	Data removed from sample
Spirits Source: Euromonitor International from trade as	sociations, trade press, company research, trade interviews,

Table 15 Forecast Sales of Spirits by Category: % Total Value Growth 2021-2026

% local currency, constant value growth

trade sources

	2021/2022	2021-26 CAGR	2021/26 Total
Brandy and Cognac - Brandy - Cognac Liqueurs - Bitters - Cream-based Liqueurs - Other Liqueurs Non Alcoholic Spirits Rum - Dark Rum - Dark Rum - Dark Rum Tequila (and Mezcal) White Rum Tequila (and Mezcal) Whiskies - Bourbon/Other US Whiskey - Canadian Whisky - Irish Whiskey - Japanese Whisky - Japanese Whisky - Single Grain Scotch Whisky - Single Grain Scotch Whisky - Single Malt Scotch Whisky - Other Whiskies White Spirits - Gin - Vodka Other Spirits - Mead - Samane - Other Distilled Beverages Spirits	Data	ı removed from	sample

Source: Euromonitor International from trade associations, trade press, company research, trade interviews, trade sources

ALCOHOLIC DRINKS IN LITHUANIA -INDUSTRY OVERVIEW

EXECUTIVE SUMMARY

Alcoholic drinks in 2021: The big picture

Content removed from sample

2021 key trends

Content removed from sample

Competitive landscape

Content removed from sample

Retailing developments

Content removed from sample

© Euromonitor International

On-trade vs off-trade split

Content removed from sample

What next for alcoholic drinks?

Content removed from sample

MARKET BACKGROUND

Legislation

Content removed from sample

Legal purchasing age and legal drinking age

Content removed from sample

Drink driving

Advertising

Content removed from sample

Smoking ban

Content removed from sample

Opening hours

Content removed from sample

On-trade establishments

Content removed from sample

TAXATION AND DUTY LEVIES

Content removed from sample

Summary 1 Taxation and Duty Levies on Alcoholic Drinks 2021

Source: Euromonitor International

OPERATING ENVIRONMENT

Contraband/parallel trade

Content removed from sample

Duty free

Content removed from sample

Cross-border/private imports

Content removed from sample

KEY NEW PRODUCT LAUNCHES

Content removed from sample

Outlook

MARKET INDICATORS

Table 16 Retail Consumer Exp	penditure on <i>i</i>	Alcoholic Drii	nks 2016-20)21		
EUR million	2016	2017	2018	2019	2020	2021
Total		Data	a remov	ed from sam	ole	_
Source: Euromonitor International from tra trade sources Note: 2021 data is forecast	ade associations	s, trade press, o	company rese	arch, trade interviews,		
MARKET DATA						
Table 17 Sales of Alcoholic Di	rinks by Cate	gory: Total V	olume 2016	5-2021		
	2016	2017	2018	2019	2020	2021
Beer (million litres) Cider/Perry ('000 litres)						
RTDs ('000 litres) Spirits ('000 litres) Wine (million litres) Alcoholic Drinks (million litres)		Da	ita remo	ved from san	nple	
Source: Euromonitor International from of store checks, trade interviews, trade inte	ificial statistics, t ade sources	rade associatio	ns, trade pres	s, company research,		
Table 18 Sales of Alcoholic Dr	rinks by Cate	gory: Total V	alue 2016-2	2021		
EUR million	2016	2017	2018	2019	2020	2021
Beer Cider/Perry RTDs Spirits Wine Alcoholic Drinks		Da	ta remo	ved from san	nple	
Source: Euromonitor International from of store checks, trade interviews, tra		rade associatio	ns, trade pres	s, company research,		
Table 19 Sales of Alcoholic Dr	rinks by Cate	gory: % Tota	Volume G	rowth 2016-2021		
% total volume growth		2	2020/21	2016-21 CAGR	2016/2	21 Total
Beer Cider/Perry RTDs Spirits Wine Alcoholic Drinks			Data r	emoved from	n sample	9

Table 20 Sales of Alcoholic Drinks by Category: % Total Value Growth 2016-2021

% local currency, current value growth

	2020/21	2016-21 CAGR	2016/21 Total					
Beer Cider/Perry RTDs Spirits Wine	Dat	a removed from	sample					
Alcoholic Drinks								
Source: Euromonitor International from official statis store checks, trade interviews, trade source		ess, company research,						
Table 21 Sales of Alcoholic Drinks by 0	Category by Off-trade vs Or	-trade: Volume 2021						
	Off-trade	On-trade	Total					
Beer (million litres) Cider/Perry ('000 litres)								
RTDs ('000 litres) Spirits ('000 litres) Wine (million litres) Alcoholic Drinks (million litres)	Data	removed from s	ample					
Source: Euromonitor International from official statis store checks, trade interviews, trade source		ess, company research,						
Table 22 Sales of Alcoholic Drinks by 0	Category by Off-trade vs Or	-trade: Value 2021						
EUR million	6 <i>4</i>							
	Off-trade	On-trade	Total					
Beer Cider/Perry RTDs	Da	ta removed fron	n sample					
Spirits Wine Alcoholic Drinks								
Source: Euromonitor International from official statistics, trade associations, trade press, company research, store checks, trade interviews, trade sources								
Table 23 Sales of Alcoholic Drinks by 0	Category by Off-trade vs Or	h-trade: % Volume 2021	l					
% volume analysis	Off-trade	On-trade	Total					
Beer Cider/Perry RTDs	Data	removed from	sample					

Spirits

Wine Alcoholi	c Drinks	Data removed from sample						
Source:	Euromonitor International from official stat store checks, trade interviews, trade source	monitor International from official statistics, trade associations, trade press, company research, checks, trade interviews, trade sources						
Table 24Sales of Alcoholic Drinks by Category by Off-trade vs On-trade: % Value 2021								
% value	analysis	Off-trade	On-trade	Total				

Beer Cider/Perry RTDs Spirits Wine Alcoholic Drinks			noved from				
Source: Euromonitor International from official store checks, trade interviews, trade so		s, trade press, c	company research	ι,			
Table 25GBO Company Shares o	f Alcoholic Drinks: % To	otal Volume	2017-2021				
% total volume Company	2017	2018	2019	2020	2021		
Data removed from sample							

Table 26	Distribution of Alcoholic Drinks b	y Format: %	Off-trade \	Value 2016-2021
----------	------------------------------------	-------------	-------------	-----------------


% off-trade	2016	2017	2018	2019	2020	2021
Store-Based Retailing - Grocery Retailers Modern Grocery Retailers Convenience Stores Discounters		Data	a removed	d from sar	mple	

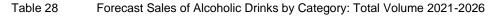
 Other Grocery Retailers - Non-Grocery Specialists Drugstores/ parapharmacies Other Non-Grocery Alcoholic Drinks Specialists - Mixed Retailers - Department Stores - Mass Merchandisers - Variety Stores - Warehouse Clubs Non-Store Retailing - Direct Selling - Homeshopping - E-Commerce - Vending Total 	Forecourt Retailers Hypermarkets Supermarkets Traditional Grocery Retailers Food/drink/tobacco specialists Independent Small Grocers Other Grocery Retailers
--	--

store checks, trade interviews, trade sources

Table 27Distribution of Alcoholic Drinks by Format and by Category: % Off-trade Volume2020

% off-trade	Beer	Cider/Perry	RTDs	Spirits	Wine
Store-Based Retailing - Grocery Retailers Modern Grocery Retailers Convenience Stores Discounters Forecourt Retailers Forecourt Retailers Hypermarkets Supermarkets Traditional Grocery Retailers Food/drink/tobacco specialists Independent Small Grocers Other Grocery Retailers Other Grocery Retailers Drugstores/ parapharmacies Other Non-Grocery Alcoholic Drinks		Data rem	oved fron	n sample	





	2021	2022	2023	2024	2025	2026
Beer (million litres) Cider/Perry ('000 litres) RTDs ('000 litres) Spirits ('000 litres) Wine (million litres) Alcoholic Drinks (million litres)		Dat	a remove	d from sa	mple	

Source: Euromonitor International from trade associations, trade press, company research, trade interviews, trade sources

Table 29 Forecast Sales of Alcoholic Drinks by Category: Total Value 2021-2026

EUR mi	llion	2021	2022	2023	2024	2025	2026
Beer Cider/Po RTDs Spirits Wine Alcoholi	erry ic Drinks		Dat	a remove	d from sa	mple	
Source:	 Euromonitor International from trade associations, trade press, company research, trade interviews, trade sources 						

Table 30	Forecast Sales of Alcoholic Drinks by Category: % Total Volume Growth 2021-
2026	

% total volume growth	2021/22	2021-26 CAGR	2021/26 Total	
Beer Cider/Perry RTDs Spirits Wine Alcoholic Drinks	Dat	a removed from	n sample	


Source: Euromonitor International from trade associations, trade press, company research, trade interviews, trade sources

Table 31 Forecast Sales of Alcoholic Drinks by Category: % Total Value Growth 2021-2026

% local currency, constant value growth

			2021/2022	2021-26 CAGR	2021/26 Total
Beer Cider/P RTDs Spirits Wine Alcohol	erry ic Drinks		Data	removed from	sample
Source:	e: Euromonitor International from trade associations, trade press, company research, trade interviews, trade sources				


DISCLAIMER



SOURCES

Sources used during the research included the following:

Summary 2 Research Sources



Source: Euromonitor International