

JDE PEET'S BV IN HOT DRINKS (WORLD)

March 2021

This sample report is for illustration purposes only.

Some content and data have been changed.

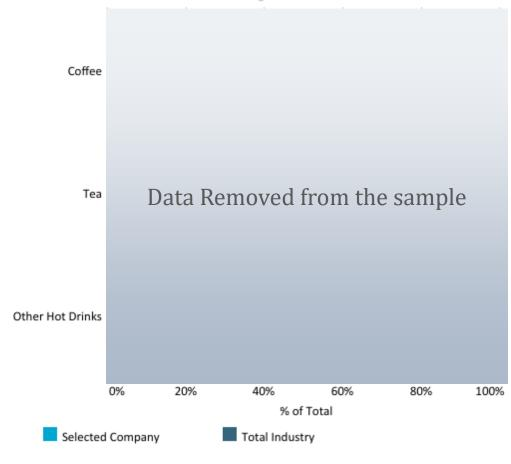
To purchase a full version, please visit

www.euromonitor.com

Scope

JDE Peet's BV vs. Hot Drinks: Distribution of Sales by Category, 2020

Company Retail Sales RSP - USD million - Current - Fixed 2020 Exchange Rates



INTRODUCTION

Executive Summary



EXPOSURE TO FUTURE GROWTH

COMPETITIVE POSITIONING

COFFEE

TEA

KEY FINDINGS

APPENDIX



Top companies at a glance

Top 10 Companies in Hot Drinks: Key Facts and Figures, 2020

Company Retail Sales RSP - USD million - Current - Fixed 2020 Exchange Rates (Historic Period: 2017-2020 and Projected Period: 2020-2023)

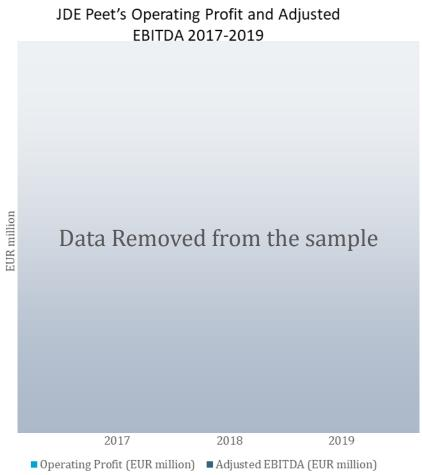
Max. Company Rank in Current Year	Global Brand Owner	Company Sales	Company Shares	Historic CAGR	Projected CAGR	Absolute Projected Growth

Data Removed from the sample

Note: Company projections are based on researched markets only and not directly comparable with historic data which includes modelled markets and top down adjustments

JAB merged JDE and Peet's Coffee ahead of listing






Source: JDE Peet's Investor Relationships Website

Putting JDE Peet's into context

Timeline: major milestones on the road to consolidation

Content Removed from the sample Content Removed from the sample

JDE Peet's global footprint



Company overview

Top Categories, 2020

Company Retail Sales RSP - USD million - Current - Fixed 2020 Exchange Rates (Historic Period: 2017-2020)

Coffee

Tea

Data Removed from the sample

Other Hot Drinks

Company Sales

Top Countries, 2020

Company Retail Sales RSP - USD million - Current - Fixed 2020 Exchange Rates (Historic Period: 2017-2020)

France Germany Brazil Russia Netherlands UK

Spain US Poland Australia Data Removed from the sample

Company Sales

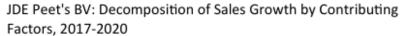
Absolute Historic Period Growth

Decli..

Data Removed from the sample

Growth

Growth decomposition



Company Retail Sales RSP - USD million - Current - Fixed 2020 Exchange Rates

Data Removed from the sample

Growth From Growth From Grand Total
Market Market Share MnA
Momentum

Absolute Historic Period Growth

Decli.. Data Removed from the sample Growth

Data Removed from the sample

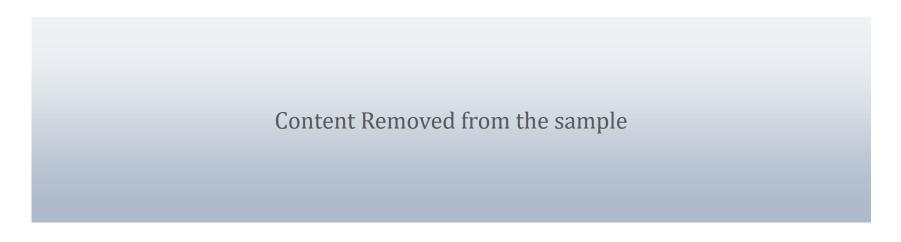
Impact of COVID-19 on JDE Peet's (1)

Impact of COVID-19 on JDE Peet's (2)

Expansion of Peet's at-home in the US



Driving growth in developing countries





Focus on single-serve and coffee beans

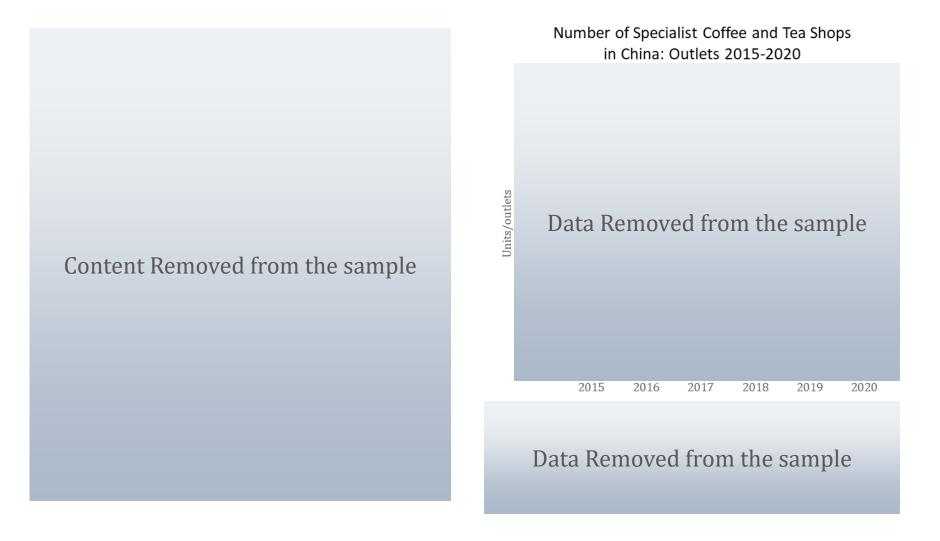
Africa Content Removed from the sample

Fresh Coffee Pods and Coffee Beans Retail Value Forecast CAGR % per Region 2020-2025



■ Fresh Ground Coffee Pods CAGR % ■ Fresh Coffee Beans CAGR %

Pursuing new growth opportunities in China





EXPOSURE TO FUTURE GROWTH

COMPETITIVE POSITIONING

COFFEE

TEA

KEY FINDINGS

APPENDIX



EXPOSURE TO FUTURE GROWTH

Developing countries to drive growth



Content Removed from the sample

Note: Absolute projected sales represent the net increase/decrease in annual sales between 2020 and 2023. See appendix for methodology on projected company sales.

2020

Projected rankings

JDE Peet's BV vs the Competition, 2020-2023

Data Removed from the sample

Content Removed from the sample

Note: Sales projections based on 78 researched countries, see appendix for methodology on projected growth

2022

2021

2023

EXPOSURE TO FUTURE GROWTH

JDE Peet's drives growth through its wide portfolio

Content Removed from the sample

Content Removed from the sample

Source: [DE Peet's website



EXPOSURE TO FUTURE GROWTH

COMPETITIVE POSITIONING

COFFEE

TEA

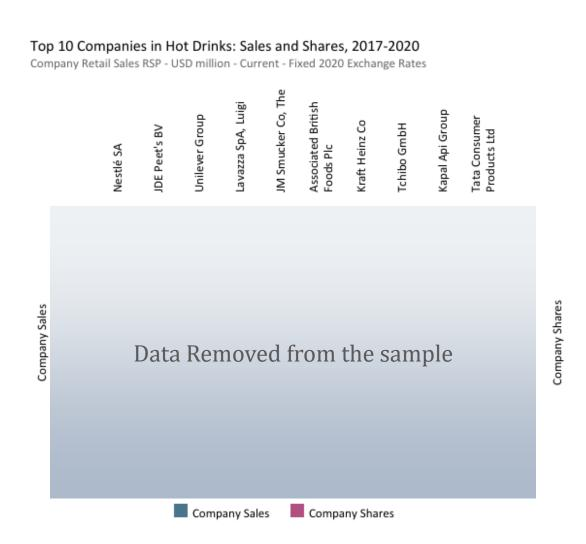
KEY FINDINGS

APPENDIX



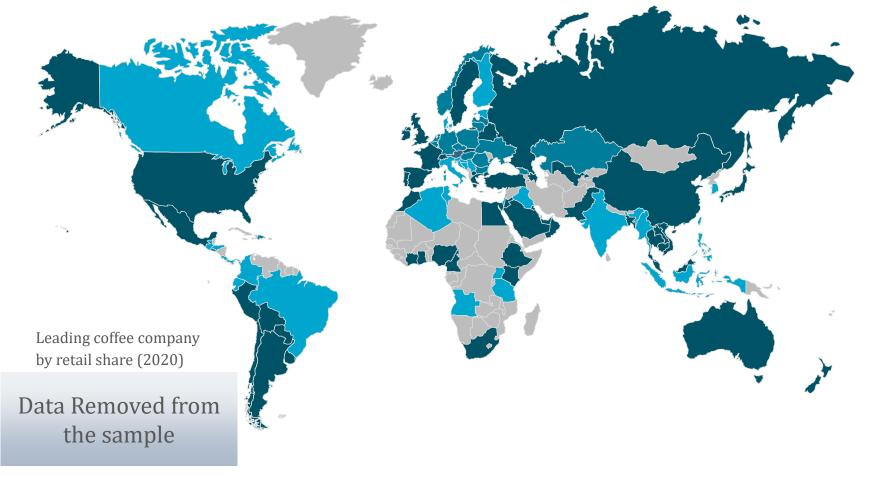
The group maintains its strong position in the global hot drinks market





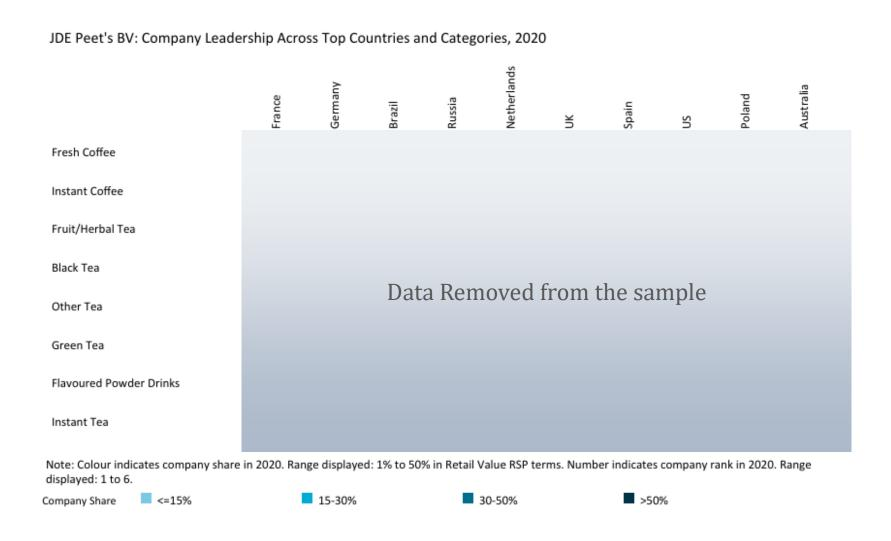
© Euromonitor International HOT DRINKS: JDE PEET'S BV PASSPORT 23

Nestlé or JDE Peet's are at the top in much of the world



COMPETITIVE POSITIONING

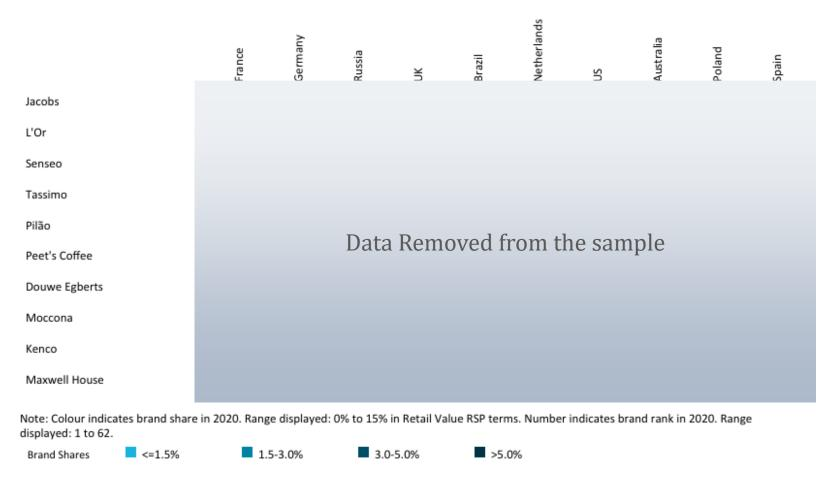
Strong positioning in the Netherlands and Spain within its tea portfolio



COMPETITIVE POSITIONING

Jacobs confirms its leadership in Germany and Poland







EXPOSURE TO FUTURE GROWTH

COMPETITIVE POSITIONING

COFFEE

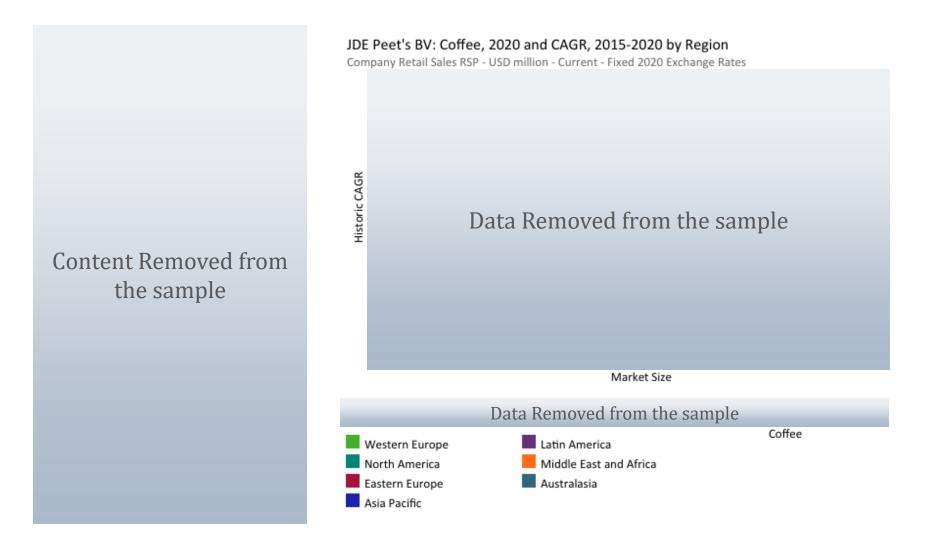
TEA

KEY FINDINGS

APPENDIX

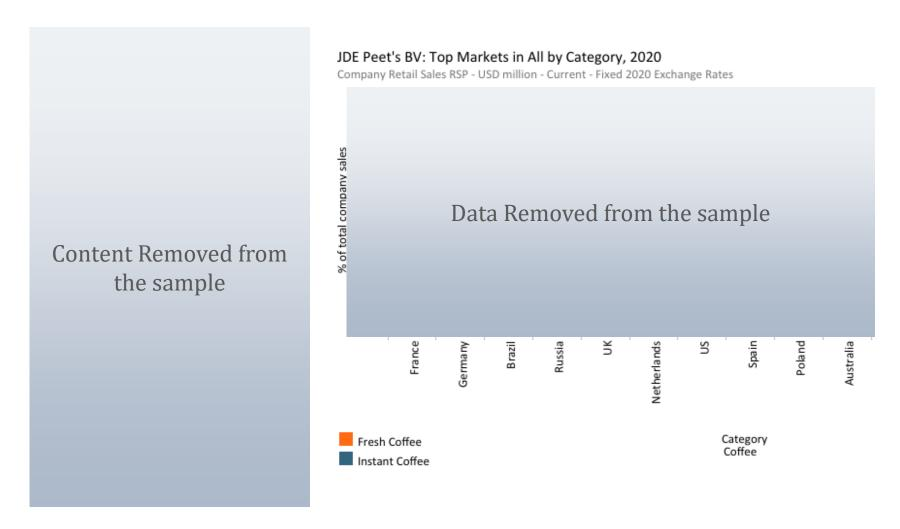


Positive performance among all regions




COFFEE

In the key markets fresh coffee is the big seller



COFFEE

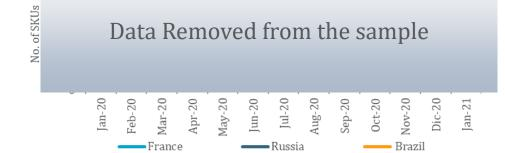
Significant growth opportunities in Brazil, France and Russia



JDE Peet's to increase its online presence



11 March 2020 the Novel Coronavirus Disease, COVID-19, was declared a pandemic by the World Health Organization



Top Three Brands per No. of SKUs in Selected Markets: January 2020 vs January 2021

Country Brands Jan-20 Jan-21 Δ%

Data Removed from the sample

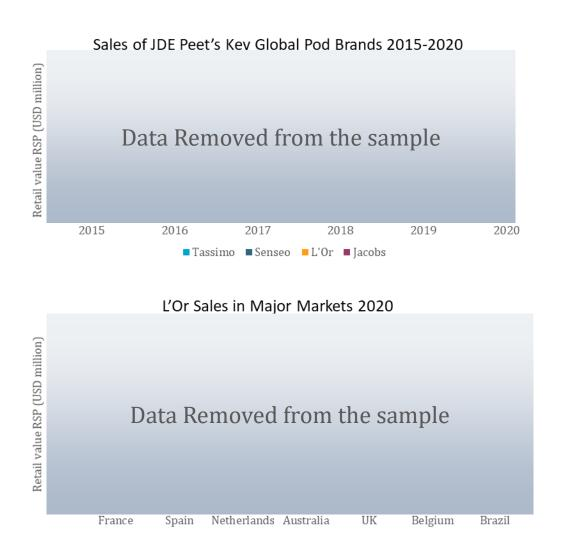
COFFEE

Future growth trends in instant coffee stand to benefit Jacobs



COFFEE

Top brands in fresh coffee pods





EXPOSURE TO FUTURE GROWTH

COMPETITIVE POSITIONING

COFFEE

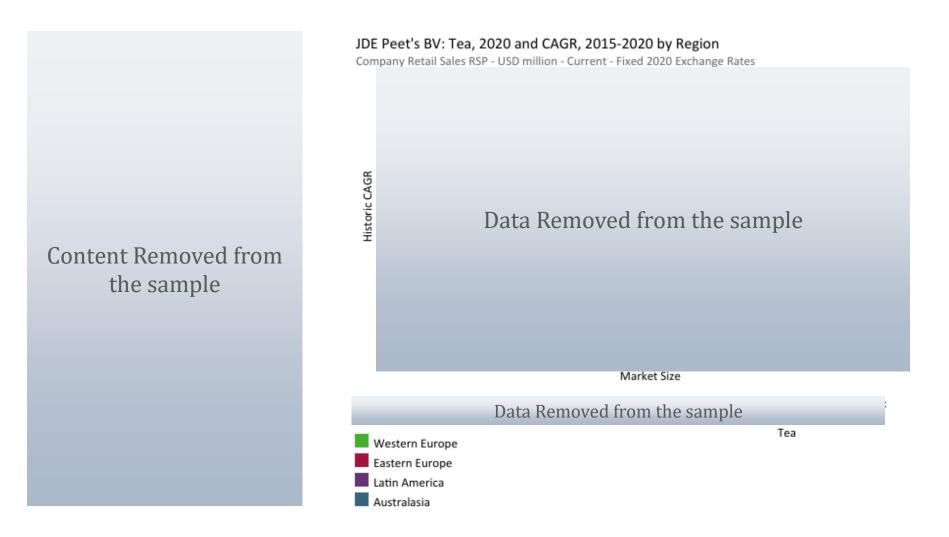
TEA

KEY FINDINGS

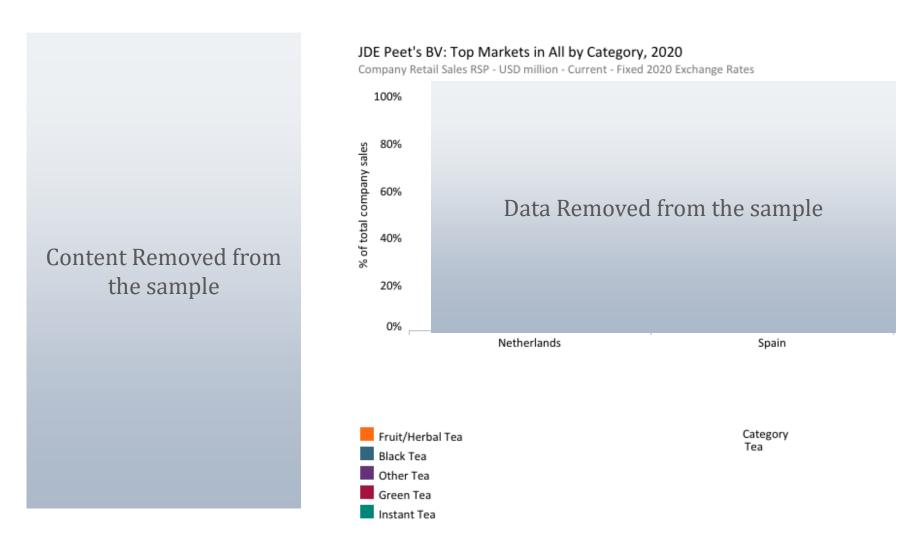
APPENDIX



Pursuing new growth opportunities in tea



Fruit/herbal tea to lead growth in top markets



Tea sales to increase in Turkey

JDE Peet's BV: Top 10 Growth Areas in Tea, 2020-2023 Company Retail Sales RSP - USD million - Current - Fixed 2020 Exchange Rates Data Removed from the sample Data Removed from the sample



EXPOSURE TO FUTURE GROWTH

COMPETITIVE POSITIONING

COFFEE

TEA

KEY FINDINGS

APPENDIX



KEY FINDINGS

Key Findings



EXPOSURE TO FUTURE GROWTH

COMPETITIVE POSITIONING

COFFEE

TEA

KEY FINDINGS

APPENDIX



Projected Company Sales: FAQs

Data Removed from the sample

Projected Company Sales: FAQs

Content Removed from the sample

Data Removed from the sample

APPENDIX

Via details

- Via Pricing is a new price and assortment intelligence solution built from web data extraction. Every day we capture data for more than 17 million SKUs from 1,500 e-commerce websites across 40 countries, providing daily updates to online retail pricing, assortment size and key product attributes.
- Via Pricing is built using a combination of our long-standing research expertise and web data extraction technology. Using Artificial Intelligence (AI), text and image recognition technology we match the same product (SKU) across multiple websites and also map each SKU to our existing product taxonomy.
- Our global team of fmcg industry analysts help train the AI to accurately match SKUs to the correct product category, brand owner and brand family, and then spot check product matching and taxonomy mapping to guarantee Via Pricing's continued accuracy. Their industry expertise and fluency in local languages ensures the right products are being correctly matched across markets and retailer websites.
- Our ability to match millions of SKUs to their corresponding category, brand owner and brand allows us to impose structure on a vast data set. In addition to viewing SKUs one by one, Via Pricing provides comprehensive price data by category, brand owner, brand, or retailer directly built from individual SKUs.



Experience more...

This research from Euromonitor International is part of a global strategic intelligence system that offers a complete picture of the commercial environment. Also available from Euromonitor International:

Global Briefings

Timely, relevant insight on the state of the market, emerging trends and pressing industry issues.

Interactive Statistical Database

Complete market analysis at a level of detail beyond any other source. Market sizes, market shares, distribution channels and forecasts.

Strategy Briefings

Executive debate on the global trends changing the consumer markets of the future.

Global Company Profiles

The competitive positioning and strategic direction of leading companies including uniquely sector-specific sales and share data.

Country Market Insight Reports

The key drivers influencing the industry in each country; comprehensive coverage of supply-side and demand trends and how they shape future outlook.

Learn More

To find out more about Euromonitor International's complete range of business intelligence on industries, countries and consumers please visit www.euromonitor.com or contact your local Euromonitor International office:

Bangalore +91 80 67740500

Cape Town +27 21 524 3000

Chicago +1 (312) 922 1115

Dubai +971 4 372 4363

Dusseldorf +49 211 8909 44 0

Hong Kong +852 3461 3137

London +44 (0) 207 251 8024

Santiago +56 2 2 9157200

São Paulo +55 11 2970 2150

Seoul +82 2 6123 0200 0215

Shanghai +86 21 603 21088

Singapore +65 6429 0590

Sydney +61 2 9581 9200

Tokyo +81 3 3436 2100

Vilnius +370 5 243 1577